

Schools financial benchmarking

Benchmarking charts

Comparing Sheringdale Primary School

to schools matching your chosen characteristics.

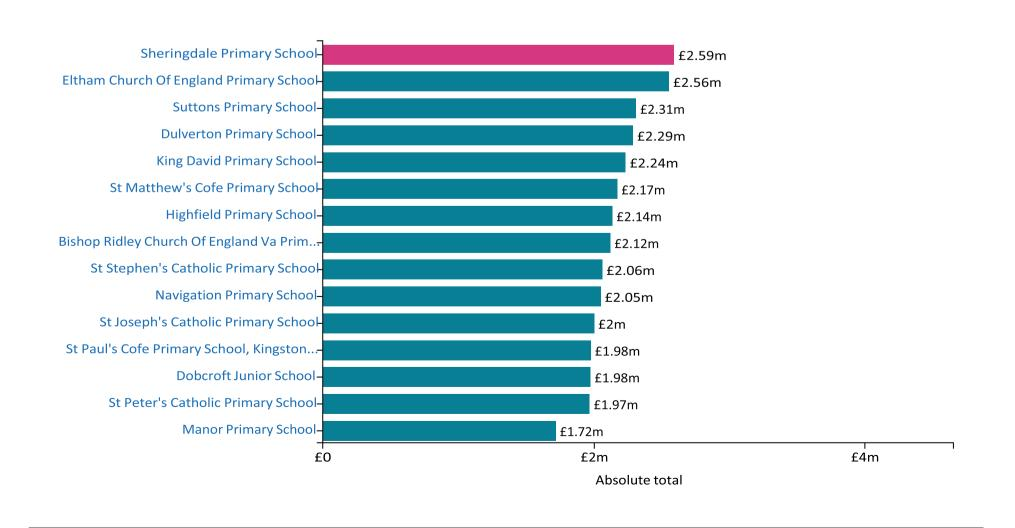
This benchmark was created using the following criteria.

Characteristic	Default school value	Comparison criteria
Finance type	Maintained	Maintained
Number of pupils	408	374 - 451
School phase	Primary	Primary
Urban / rural location	Conurbation	Conurbation
Percentage of pupils eligible for free school meals	6%	2% - 10%
Pupils with special educational needs who have statements or education and health care plans	1.5%	0% - 5.5%
Pupils with English as an additional language	21.5%	17.5% - 25.5%
Within your local authority	-	No

Trust finance

Exclude share of trust finance

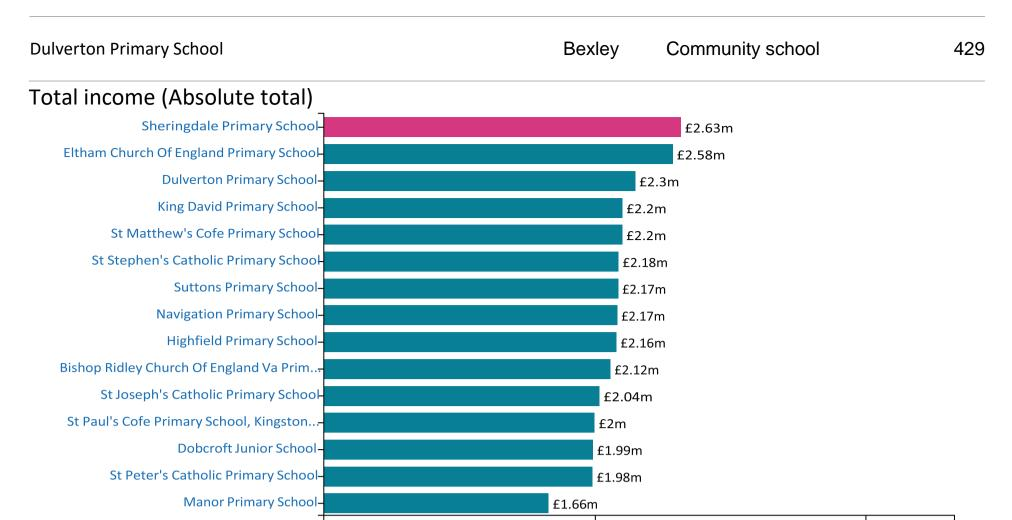
Total expenditure (Absolute total)



School context data

School name

	Local authority	School type	Number of pupils
Sheringdale Primary School	Wandsworth	Community school	408
Eltham Church Of England Primary School	Greenwich	Voluntary aided school	447.5
Suttons Primary School	Havering	Community school	389

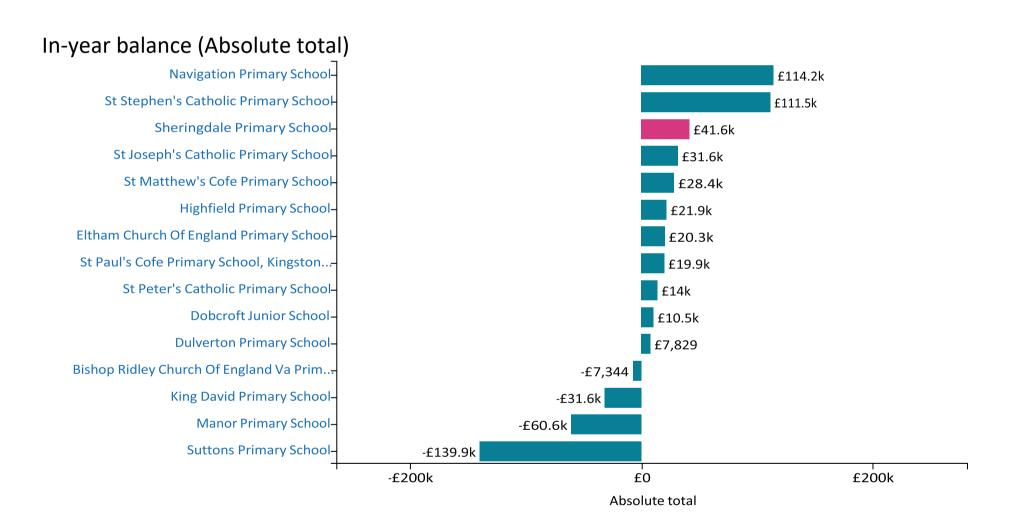


£2m

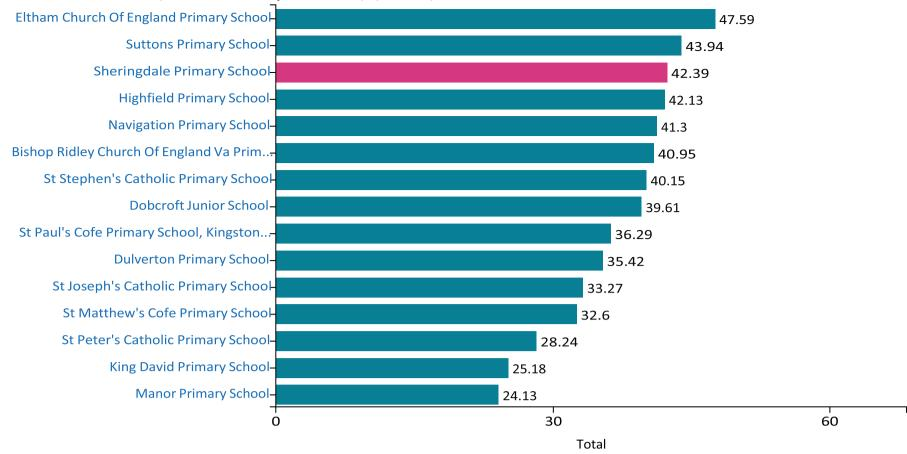
Absolute total

£4m

£0



School workforce (Full Time Equivalent) (Total)



School name	Local authority	School type	Number of pupils
King David Primary School	Liverpool	Voluntary aided school	436
St Matthew's Cofe Primary School	Kingston upon Thames	Voluntary aided school	394
Highfield Primary School	Leeds	Community school	451
Bishop Ridley Church Of England Va Primary School	Bexley	Voluntary aided school	413
St Stephen's Catholic Primary School	Bexley	Voluntary aided school	412
Navigation Primary School	Trafford	Community school	431
St Joseph's Catholic Primary School	Havering	Voluntary aided school	420
St Paul's Cofe Primary School, Kingston Hill	Kingston upon Thames	Voluntary aided school	374

Cookies (/help/cookies) Accessibility (/accessibility) Contact (/contact)

Help with usability testing (/help/get-involved)

OGL

All content is available under the Open Government Licence v3.0 (https://www.nationalarchives.gov.uk/doc/opengovernment-licence/version/3/), except where otherwise stated

Dobcroft Junior School	Sheffield	Community school	419
St Peter's Catholic Primary School	Surrey	Voluntary aided school	421
Manor Primary School	Walsall	Foundation school	383.5



ght (https://www.nationalarchives.gov.uk/information-management/re-using-public-sector-information/uk-government-licensing-framework/crown-copyright/)

	Number	
Increment £110 - £120K	1	
Salaries over £100K	Number	
ncrement £100 - £110K	1	